## **Specifications**

## Specifications

Length	14.3m
Height	4.9m
Operating width	4.8m
Tare weight (approximate)	67 tonne
Payload capacity	160 tonne
Gross weight	< 227 tonne
Maximum speed	60km/h
Turning radius (outside wheel)	< 12.6m



Manufacturer dual-powered Cummins 15L engine

Gross Power 1100 horsepower



Rims	5 piece
Type	Custom bold pattern, standard size
Tyre	18.00R25



Manufacturer	Allison
Layout	Side by side
Gears	6 speed, 1 reverse
control type	Electronic gear



Lowering time 40 seconds (Cycle time 100 seconds)

60 seconds

Rear clearance 1.4 to 1.6m (depending during tipping on bin requirement)

50°

Bin capacity Can be customised to suit any material between 89-130m³

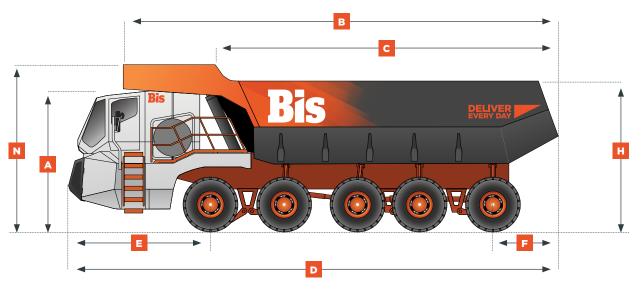
Customisation Rexx has a range of interchangeable bins that are customisable by our in-house engineering department to suit the specific needs of your operation.

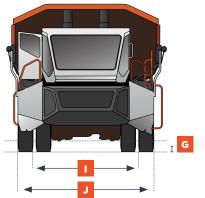
Total envelope dimensions (bins up/access panels open)


Raise time

Tipping angle

Length 17.5m Height 12.4m Width 8.4m







## Dimensions (with standard 80m³ bin)

A Height to top of rops - empty	4,105mm
B Overall bin length	12,731mm
c Inside bin length	10,043mm
Overall length	14,331mm
<b>E</b> Front axle to front	4,167mm
F Rear axle to tail	1,916mm
G Front axle clearance loaded height	355mm
Dump clearance height	1,381mm
H Loading height empty	4,405mm
Inside bin depth - maximum	2,545mm
Overall height - bin raised	12,440mm

Centreline tyre width	3,400mm
J Overall tyre width	4,500mm
K Inside bin width	4,476mm
L Outside bin width	4,816mm
M Overall width including mirrors	5,306mm
N Height to top of canopy	4,857mm
Bin angle - fully raised	50°
Turning circle - inside bin clearance	(R6,650mm) 13,200mmø
Turning circle - inside wheels track	(R6,800mm) 13,600mmø
Turning circle - outside wheels track	(R12,645mm) 25,290mmø
Turning circle - inside bin clearance	(R14,145mm) 28,290mmø